

GOVERNMENT OF ANDHRA PRADESH GSWS DEPARTMENT

Auto Nagar, Vijayawada

User Manual for Member Deletion in Rice Card

Old Flow - DA VRO Tahsildar

New Flow - DA 🔀 Tahsildar

Introduction

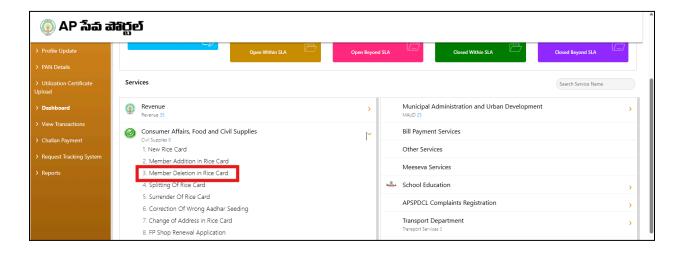
- Member Deletion in Rice Card Service is developed to allow the citizens of the Andhra Pradesh state to delete a member from the rice card.
- This is a Cat-B service. DA and Tahsildar in the workflow
- DA on behalf of the citizen through AP Seva Portal has to apply for this service

DA Login:

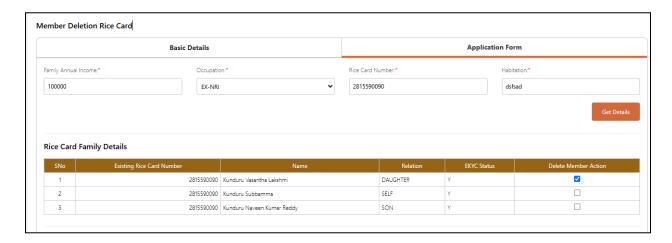
1. DA logins to https://vswsonline.ap.gov.in/ and selects tree felling service from the home screen:



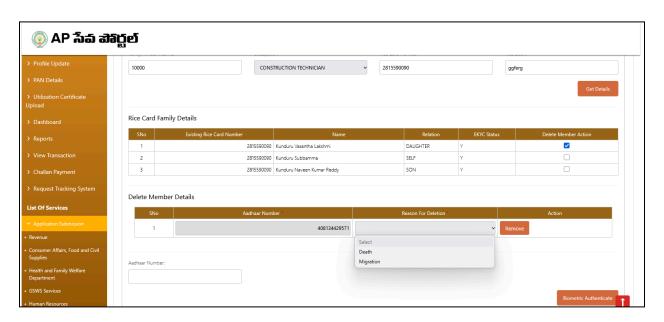
DA Clicks on Change of Details in Rice card under Consumer Affairs and Civil Supplies Services

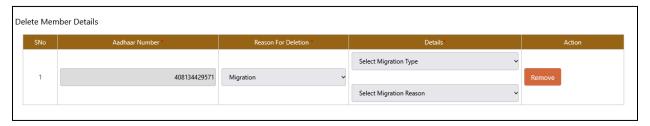


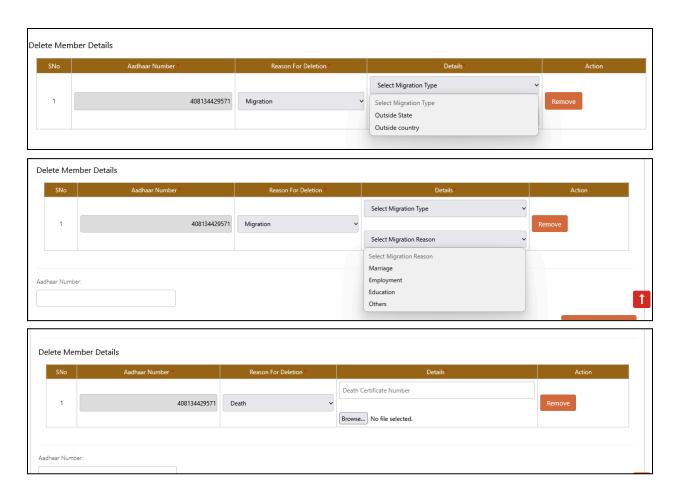
3. DA fills the basic information and proceeds to next screen



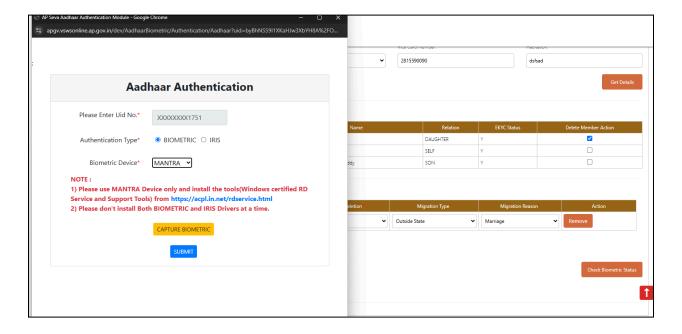
4. DA fills in the mandate fields like income, occupation, and selects the member to delete and gives required information as below.



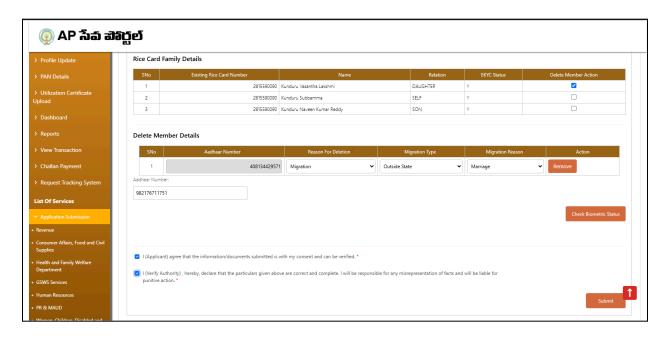




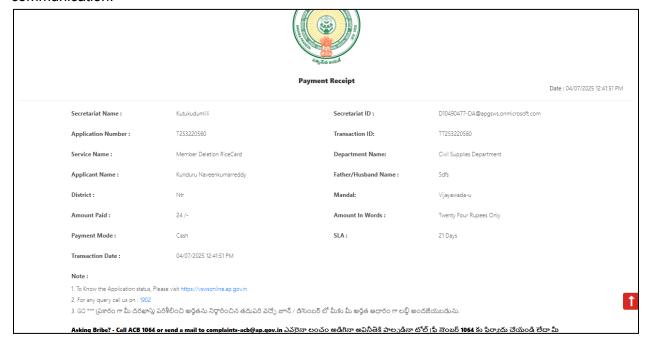
5. DA takes the ekyc of an adult member in the card.



6. The DA gives a declaration about the changes he is making and submits the application to make the payment.



7. DA gets the receipt as shown below. The application number should be used for further communication.



The application then goes to the Tahsildar for review and approval.